

HRL-0025-1-9 HEATLESS DESICCANT AIR DRYER GENERAL ARRANGEMENT

DRAWING NO. **AT20-1426**

REV.

TOLERANCES UNLESS OTHERWISE SPECIFIED:

FRACTIONS =± 1/4 "

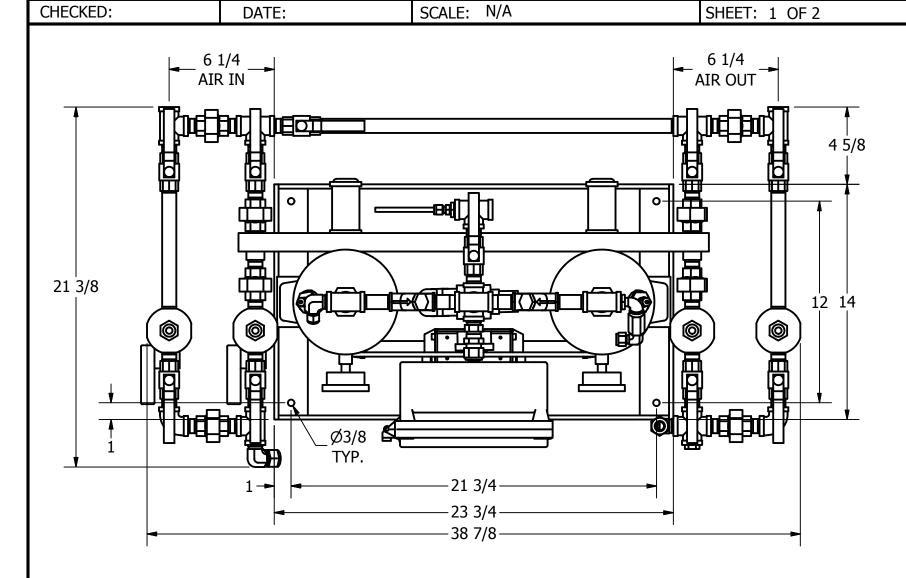
ANGLES = \pm 3° INCHES = \pm 1/2 "

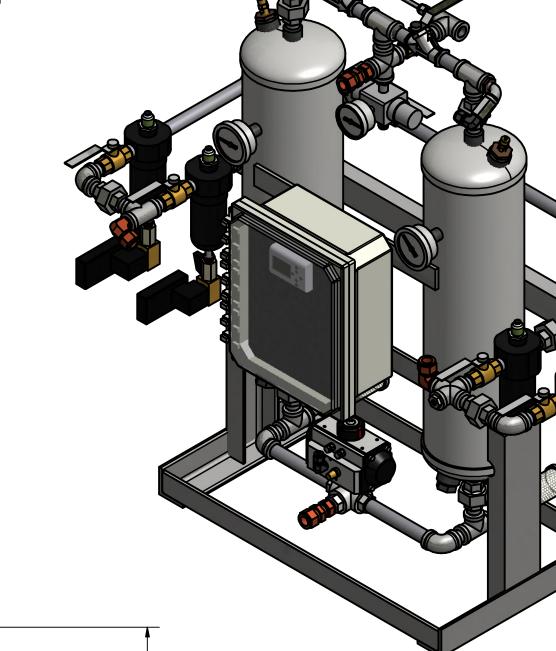
FINISH = 250

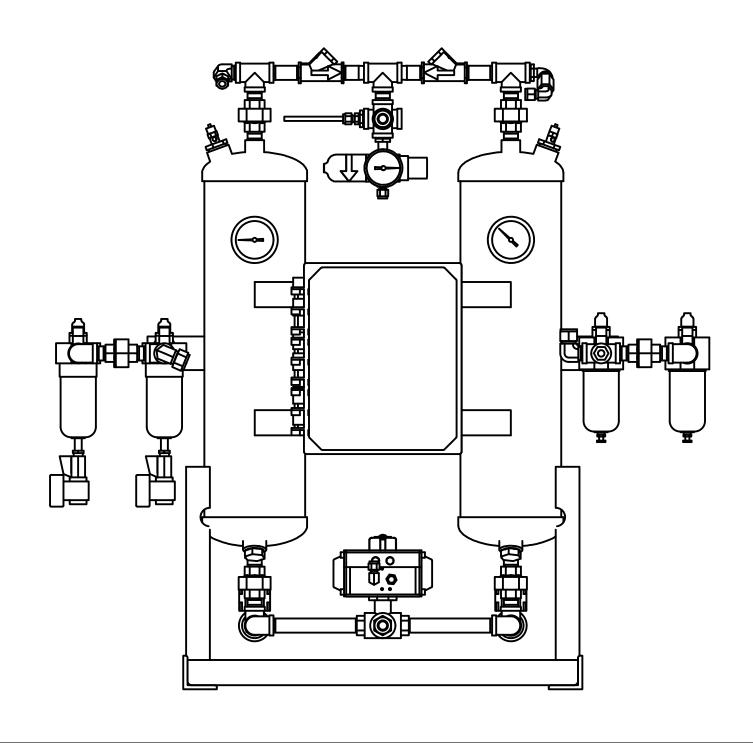
THE SPECIFICATIONS AND DRAWINGS DISCLOSED HEREIN ARE THE SOLE PROPERTY OF ALTEC AIR, AND SHALL NOT BE COPIED OR USED AS THE BASIS FOR SALE OR MANUFACTURE WITHOUT EXPRESS WRITTEN PERMISSION.

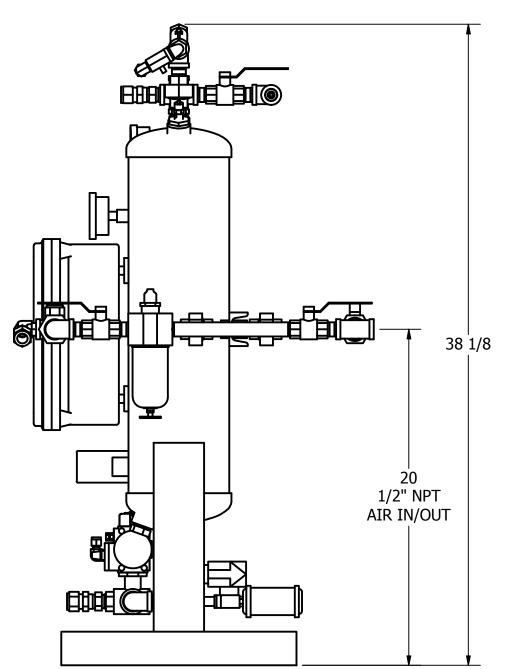
REVISION LOG

REV. ECO. DESCRIPTION DATE APPROVED
A









PRELIMINARY



DATE:

CHECKED:

SCALE: N/A

HRL-0025-1-9 HEATLESS DESICCANT AIR DRYER

GENERAL ARRANGEMENT

SHEET: 2 OF 2

DRAWING NO. AT20-1426

TOLERANCES UNLESS OTHERWISE SPECIFIED:

FRACTIONS =± 1/4 "

ANGLES $=\pm$ 3° INCHES = \pm 1/2 "

FINISH = 250

THE SPECIFICATIONS AND DRAWINGS DISCLOSED HEREIN ARE THE SOLE PROPERTY OF ALTEC AIR, AND SHALL NOT BE COPIED OR USED AS THE BASIS FOR SALE OR MANUFACTURE WITHOUT EXPRESS WRITTEN PERMISSION.

REVISION LOG

ITEM

REV.	ECO.	DESCRIPTION	DATE	APPROVED
Α				

QTY

2

PARTS LIST

CHECK VALVE, OUTLET

DESCRIPTION

	2	1	DEW POINT MONITOR (OPTIONAL)
	3	2	PARTICULATE AFTER-FILTER
	4	1	MOISTURE INDICATOR
	5	1	PRESSURE REGULATOR, CONTROL
	6	1	PRESSURE GAUGE, CONTROL
(1)	7	1	BALL VALVE, PURGE
	8	2	PRESSURE GAUGE, TANK
	9	1	3-WAY BALL VALVE, INLET
	10	2	COALESCER PRE-FILTER
	11	2	TIMER DRAIN
	12	2	SOLENOID VALVE, EXHAUST
	13	2	MUFFLER, EXHAUST
	14	2	RELIEF VALVE, TANK
	15	9	MANUAL BALL VALVE, BYPASS
	16	30 LBS	DESICCANT
)		
$\begin{array}{cccccccccccccccccccccccccccccccccccc$			
$\begin{array}{cccccccccccccccccccccccccccccccccccc$			

PRELIMINARY